# **IPC-622**

## **6U 20-Slot Rack-mount Short Depth Chassis with Redundant Power Supply**




#### **Features**


- 6U rackmount chassis supports PICMG 1.0/1.3 20 slots backplane
- Support Mini-redundant power supply up to 750W
- LED indicators and audible alarm notification for system fault detection
- Four 9 cm / 53 CFM ball-bearing system fans for excellent cooling
- Front accessible fan filters for easy maintenance
- Lockable front door prevents unauthorized access
- Built-in Intelligent System Module enabling whole system fan control and remote manageability


#### **C** € FCC


#### **Specifications**

		Front-accessible	Internal		
Drive Bay	5.25"	4	-		
	3.5"	-	2		
Cooling	Fan	4 (9 cm / 58 CFM each)			
Cooling	Air Filter	Yes (Front accessible)			
Front I/O Interface	USB	2 (default) and reserve up to 4 sets of dual USB ports in the front			
	LED Indicators	Power, HDD, fan, temperature and power voltage status			
Miscellaneous	Control	Power switch, system reset (reserve 3 more for quad-system) and alarm reset buttons			
	Rear Panel	Four 9-pin D-sub openings			
Intelligent System Module		tem temperature, motherboard voltage			
Remote Monitoring	(Only selected Advantech MBs/CPU cards with SUSIAccess installed can fully enable these functions, check with Advantech local rep. for				
Thermote Mornitoring	detailed information.)				
		Operating	Non-Operating		
	Temperature	0 ~ 40° C (32 ~ 104° F)	-20 ~ 60° C (-4 ~ 140° F)		
Environment	Humidity	10 ~ 85% @ 40° C, non-condensing	10 ~ 95% @ 40° C, non-condensing		
	Vibration (5 ~ 500 Hz)	0.5 Grms	1 Grms		
	Shock	5G (with 11 ms duration, half sine wave)			
Dhysical Characteristics	Dimensions (W x H x D)	482 x 266 x 465 mm (19" x 10.5" x 18.3")			
Physical Characteristics	Weight	30.0 kg (66 lb)			

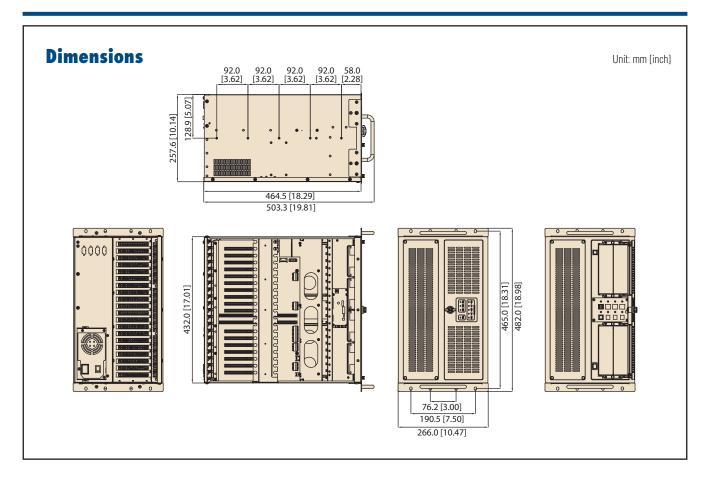








Reserved Four 9-pin D-sub openings



## **Ordering Information**

Part Number	Description
IPC-622BP-00DE	W/O power supply, with AT switch

### **Power Supply Options**

Part Number	80 Plus Grade	Wattage	Туре	Input
PS8-400ATX-ZE	Bronze	400W	Single	AC 100 ~ 240V (full range)
PS8-500ATX-ZE	Bronze	500W	Single	AC 100 ~ 240V (full range)
PS8-700ATX-ZE	Bronze	700W	Single	AC 100 ~ 240V (full range)
RPS8-500ATX-XE (1+1 redundant)	Bronze	500W	1+1 Redundant	AC 100 ~ 240V (full range)
RPS8-750ATX-XE (1+1 redundant)	Gold	750W	1+1 Redundant	AC 100 ~ 240V (full range)

## **Optional Accessories**

Part Number	Description
1700002444	Reset button with wire
1700007032	Dual USB connector with wire
IPC-DT-5230E	Mobile rack for converting dual 5.25" drive bays to three 3.5" SAS/SATA HDD trays

### **Spare Parts**

<del>-</del>		
	Part Number	Description
	2130004802S000	Door filter 142 x 97 x 5 mm
	2130004804S000	Fan filter 382 x 93 x 5 mm