

TPD Series





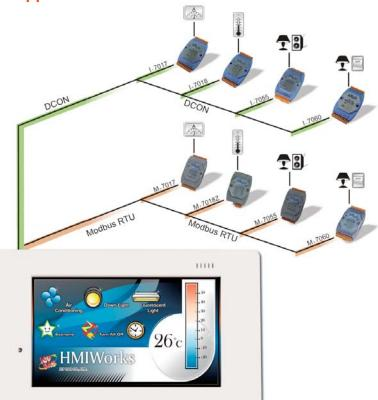


■ Introduction _

TPD-432F/TPD-433F, TouchPAD, is a series of tiny touch HMI and designed for building and home automation. TPD-432F/TPD-433F is equipped with high resolution TFT color touch screen and can be used to replace regular electrical wall-mount outlets. Besides, it is seamlessly integrated with rich I/O modules and presents beautiful, flexible and user-defined picture frame. In short, it is the best choice to upgrade the mechanical switch to intelligent control pads.

For PLC users, HMIWorks provides Ladder Designer, and for IT users, C language environment is provided. Especially, it only takes no more than 30 minutes to learn how to create an application program of TPD-series devices when using Ladder Designer. It supports Modbus TCP/RTU protocols so that it enables remote control of I/O modules and integration with SCADA software. With all the features provided, TPD-series touch HMI Devices must be the most cost effective HMI Device ever been in the market.

Applications





TPD-432F/TPD-433F with External Wall Box EWB-T43F




TPD-432F/TPD-433F with Outlet Box OB140F

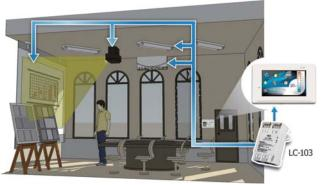


The space between the Ethernet plug and the bottom of the external wall box is too small.

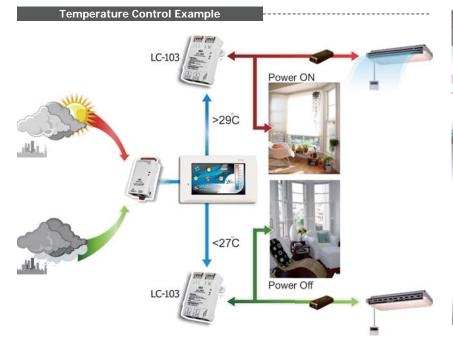
■ Applications



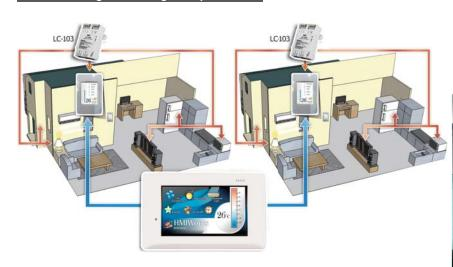
Meeting Room Example

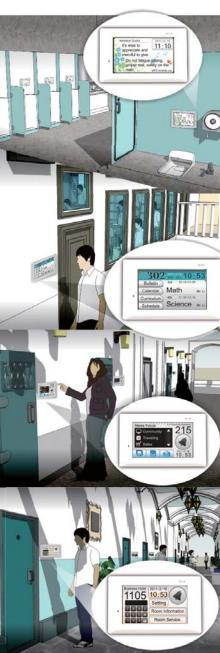


TouchPAD Anywhere



Intelligent Building Example



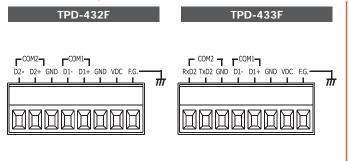


Specifications .


Models	TPD-432F	TPD-433F
CPU Module		
CPU	32-bit RISC CPU	
Memory Expansion	16 MB SDRAM / 8 MB Flash	
Real Time Clock (RTC)	Yes	
Speaker	Yes	
Rotary Switch (0~9)	Yes	
Communication Interface		
COM1	RS-485 (including Self-Tuner)	RS-485 (including Self-Tuner)
COM2	RS-485 (including Self-Tuner)	RS-232 (3-pin)
Ethernet	-	RJ-45 x 1, 10/100 Base-TX
USB 1.1 Client	Firmware updates only	
MMI (Main Machine Interfa	ace)	
LCD	4.3" TFT(Resolution 480 X 272 X 16), defective pixels <= 3	
Backlight Life	20,000 hours	
Brightness	400 cd/m2	
Touch Panel	Yes	
LED Indicator	Yes	
Reset Button	Yes	
Electrical		
Power Input Range	+10 ~ 30 VDC	+10 ~ 30 VDC or PoE (Power over Ethernet)
Power Consumption	2.5 W (104 mA @ 24 VDC)	2.5 W (104 mA @ 24 VDC) or IEEE 802.3af, Class 1
Mechanical		
Dimensions (W x L x H)	140 mm x 87 mm x 42 mm	
Installation	Wall Mount	
Environmental		
Operating Temperature	-20 ~ +70 °C	
Storage Temperature	-30 ∼ +80 °C	
Ambient Relative Humidity	10 ~ 90% RH, non-condensing	

Professional Provider of High Quality Industrial Computer Products and Data Acquisition Systems


Pin Assignments




Appearance .



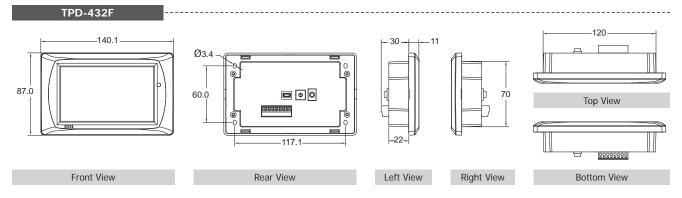
TPD-432F Rear View

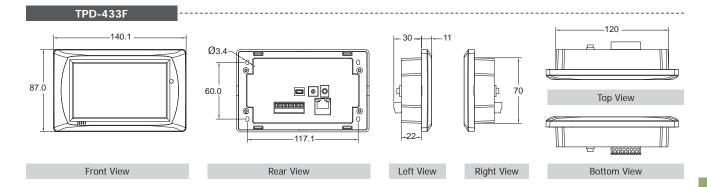


TPD-433F Rear View



■ Dimensions (Units: mm) _





Ordering Information _____

TPD-432F CR	4.3" Touch HMI device with RS-485 x 2, USB, RTC (RoHS)
TPD-433F CR	4.3" Touch HMI device with RS-485, RS-232 (3 pin), USB, RTC, Ethernet (RoHS)

Accessories _____

CA-USB10	USB to 5P Mini-USB, 28AWG, 1.5 m
10016	2.4 mm Screw driver
MDR-60-24 CR	24 VDC/2.5 A, 60 W Power Supply with DIN-Rail Mounting (RoHS)
DIN-KA52F CR	24 VDC/1.04 A, 25 W Power Supply with DIN-Rail Mounting (RoHS)
EWB-T43F	External Wall Box for TPD-432F/TPD-433F
OB140F	Outlet Box for TPD-432F/TPD-433F
LC-103	Lighting Control Module with RS-485